FULL PAPER

Maria Havrylenko • Susumu Takamatsu • Rangsi Divarangkoon • Uwe Braun

Phyllactinia chubutiana: a new species of Erysiphales from Patagonia

(Argentina)

M. Havrylenko

Departamento de Botánica, Centro Regional Universitario Bariloche, Universidad Nacional del Comahue, Quintral 1250, (8400) San Carlos de Bariloche, Río Negro, Argentina

S. Takamatsu (Corresponding author)

Faculty of Bioresources, Mie University, 1577 Kurima-Machiya, Tsu 514-8507, Japan

Tel. +81-59-2319497; Fax +81-59-2319540

e-mail: takamatu@bio.mie-u.ac.jp

R. Divarangkoon

Department of Plant Pathology, Faculty of Agriculture, Chiang Mai University, Chiangmai 50200, Thailand

U. Braun

Martin-Luther-Universität, Institut für Geobotanik und Botanischer Garten, Herbarium, Neuwerk 21, D-06099 Halle (Saale), Germany

Havrylenko et al. 2

Abstract	Phyllactinia chubutiana, a parasite on leaves of Lycium chilense		
(Solanaceae	collected in the arid Patagonian steppe, is proposed as new species.	1	削除: parasite on leaves of <i>Lycium chilense</i> (Solanaceae),
		1	削除: A replacement name,
The new con	bination, Ovulariopsis insolita is introduced for its anamorph previously		削除: given to the related
			削除: known
described as	Oidium insolitum.		

Key words Erysiphaceae · molecular phylogeny · *Oidium* · *Ovulariopsis* · powdery

mildew

Introduction

In Argentina, two previous records of powdery mildew on *Lycium* species were only based on anamorphic states. Spegazzini (1898) cited a powdery mildew on *L. cestroides* Schltdl. as *Oidium erysiphoides* Fr. Braun et al. (2000) recorded a powdery mildew anamorph on *L. chilense* Miers ex Bertero and described it as *Oidium insolitum* U. Braun, Kiehr & Delhey. Recently, an anamorph agreeing with *Oidium insolitum*, along with a teleomorph belonging in *Phyllactinia* Lév., has been found on *L. chilense* in Patagonia. The taxonomy and phylogeny of this fungus has been proven by means of morphological as well as molecular sequence analyses.

Materials and Methods

Sample sources

The collection of the diseased *Lycium* leaves was performed in the Patagonian Phytogeographical Province characterized by arid shrub steppe dominated by tussock grasses and shrubs (Roig 1998). The average precipitation is 200 mm/year (Conti 1998). All the collections were deposited in the institutional herbarium of Centro Regional Universitario Bariloche, San Carlos de Bariloche, Argentina, under the acronym BCRU.

Morphological study

削除: the 削除: an 削除: as follows 削除: as follows 削除: as follows 削除: a powdery mildew of not known identity 削除: a powdery mildew of not known identity 削除: not L. chilense 削除: species 削除: species interpreted as 削除: belonging to Oidium subgen. Pseudoidium on L. chilense and described it as Oidium insolitum. U. Braun, M. Kiehr & R. Delhey. 削除: We found a powdery mildew on L. chilense in Patagonia with anamorphic and teleomorphic states. This fungus has an anamorph closely similar to O. insolitum and its teleomorph belongs to the genus Phyllactinia. This unusual combination of characters of the holomorph permits to consider that the present specimen belongs to a new species. We propound a holomorphic name as Phyllactinia chubutiana to this fungus and give a replacement name for the anamorph previously named Oidium insolitum as Ovulariopsis insolita.		
 削除: and 削除: as follows 削除: as follows 削除: a powdery mildew of not known identity 削除: a powdery mildew of not known identity 削除: on <i>L. chilense</i> 削除: species 削除: species interpreted as 削除: belonging to <i>Oidium</i> subgen. <i>Pseudoidium</i> on <i>L. chilense</i> and described it as <i>Oidium insolitum</i>. U. Braun, M. Kiehr & R. Delhey. 削除: We found a powdery mildew on <i>L. chilense</i> in Patagonia with anamorphic and teleomorphic states. This fungus has an anamorph closely similar to <i>O. insolitum</i> and its teleomorph belongs to the genus <i>Phyllactinia</i>. This unusual combination of characters of the holomorph permits to consider that the present specimen belongs to a new species. We propound a holomorphic name as <i>Phyllactinia chubutiana</i> to this fungus and give a replacement name for the anamorph previously named <i>Oidium insolitum</i> as <i>Ovulariopsis insolita</i>. 	1	削除: the
 削除: and 削除: as follows 削除: as follows 削除: a powdery mildew of not known identity 削除: a powdery mildew of not known identity 削除: on <i>L. chilense</i> 削除: species 削除: species interpreted as 削除: belonging to <i>Oidium</i> subgen. <i>Pseudoidium</i> on <i>L. chilense</i> and described it as <i>Oidium insolitum</i>. U. Braun, M. Kiehr & R. Delhey. 削除: We found a powdery mildew on <i>L. chilense</i> in Patagonia with anamorphic and teleomorphic states. This fungus has an anamorph closely similar to <i>O. insolitum</i> and its teleomorph belongs to the genus <i>Phyllactinia</i>. This unusual combination of characters of the holomorph permits to consider that the present specimen belongs to a new species. We propound a holomorphic name as <i>Phyllactinia chubutiana</i> to this fungus and give a replacement name for the anamorph previously named <i>Oidium insolitum</i> as <i>Ovulariopsis insolita</i>. 	1	削除: in
 削除: as follows 削除: a powdery mildew of not known identity 削除: a powdery mildew of not known identity 削除: a powdery mildew of not known identity 削除: on <i>L. chilense</i> 削除: species interpreted as 削除: species interpreted as 削除: belonging to <i>Oidium</i> subgen. <i>Pseudoidium</i> on <i>L. chilense</i> and described it as <i>Oidium insolitum</i>. U. Braun, M. Kiehr & R. Delhey. 削除: We found a powdery mildew on <i>L. chilense</i> in Patagonia with anamorphic and teleomorphic states. This fungus has an anamorph closely similar to <i>O. insolitum</i> and its teleomorph belongs to the genus <i>Phyllactinia</i>. This unusual combination of characters of the holomorph permits to consider that the present specimen belongs to a new species. We propound a holomorphic name as <i>Phyllactinia chubutiana</i> to this fungus and give a replacement name for the anamorph previously named <i>Oidium insolitum</i> as <i>Ovulariopsis insolita</i>. 	-	
 削除:: 削除: a powdery mildew of not known identity 削除: on <i>L. chilense</i> 削除: species 削除: species interpreted as 削除: belonging to <i>Oidium</i> subgen. <i>Pseudoidium</i> on <i>L. chilense</i> and described it as <i>Oidium insolitum</i>. U. Braun, M. Kiehr & R. Delhey. 削除: We found a powdery mildew on <i>L. chilense</i> in Patagonia with anamorphic and teleomorphic states. This fungus has an anamorph closely similar to <i>O. insolitum</i> and its teleomorph belongs to the genus <i>Phyllactinia</i>. This unusual combination of characters of the holomorph permits to consider that the present specimen belongs to a new species. We propound a holomorphic name as <i>Phyllactinia chubutiana</i> to this fungus and give a replacement name for the anamorph previously named <i>Oidium insolitum</i> as <i>Ovulariopsis insolita</i>. 	1	削除: and
 削除: a powdery mildew of not known identity 削除: on L. chilense 削除: species 削除: species interpreted as 削除: species interpreted as 削除: species interpreted as 削除: belonging to Oidium subgen. Pseudoidium on L. chilense and described it as Oidium insolitum. U. Braun, M. Kiehr & R. Delhey. 削除: We found a powdery mildew on L. chilense in Patagonia with anamorphic and teleomorphic states. This fungus has an anamorph closely similar to O. insolitum and its teleomorph belongs to the genus Phyllactinia. This unusual combination of characters of the holomorph permits to consider that the present specimen belongs to a new species. We propound a holomorphic name as Phyllactinia chubutiana to this fungus and give a replacement name for the anamorph previously named Oidium insolitum as Ovulariopsis insolita. 	1	削除: as follows
known identity 削除: on L. chilense 削除: species 削除: species interpreted as 削除: belonging to Oidium subgen. Pseudoidium on L. chilense and described it as Oidium insolitum. U. Braun, M. Kiehr & R. Delhey. 削除: We found a powdery mildew on L. chilense in Patagonia with anamorphic and teleomorphic states. This fungus has an anamorph closely similar to O. insolitum and its teleomorph belongs to the genus Phyllactinia. This unusual combination of characters of the holomorph permits to consider that the present specimen belongs to a new species. We propound a holomorphic name as Phyllactinia chubutiana to this fungus and give a replacement name for the anamorph previously named Oidium insolitum as Ovulariopsis insolita.	١	削除::
 削除: on L. chilense 削除: species 削除: species interpreted as 削除: belonging to Oidium subgen. Pseudoidium on L. chilense and described it as Oidium insolitum. U. Braun, M. Kiehr & R. Delhey. 削除: We found a powdery mildew on L. chilense in Patagonia with anamorphic and teleomorphic states. This fungus has an anamorph closely similar to O. insolitum and its teleomorph belongs to the genus Phyllactinia. This unusual combination of characters of the holomorph permits to consider that the present specimen belongs to a new species. We propound a holomorphic name as Phyllactinia chubutiana to this fungus and give a replacement name for the anamorph previously named Oidium insolitum as Ovulariopsis insolita. 		
 削除: species 削除: species interpreted as 削除: belonging to Oidium subgen. Pseudoidium on L. chilense and described it as Oidium insolitum. U. Braun, M. Kiehr & R. Delhey. 削除: We found a powdery mildew on L. chilense in Patagonia with anamorphic and teleomorphic states. This fungus has an anamorph closely similar to O. insolitum and its teleomorph belongs to the genus Phyllactinia. This unusual combination of characters of the holomorph permits to consider that the present specimen belongs to a new species. We propound a holomorphic name as Phyllactinia chubutiana to this fungus and give a replacement name for the anamorph previously named Oidium insolitum as Ovulariopsis insolita. 	Ì	削除:
 削除: species interpreted as 削除: belonging to Oidium subgen. Pseudoidium on L. chilense and described it as Oidium insolitum. U. Braun, M. Kiehr & R. Delhey. 削除: We found a powdery mildew on L. chilense in Patagonia with anamorphic and teleomorphic states. This fungus has an anamorph closely similar to O. insolitum and its teleomorph belongs to the genus Phyllactinia. This unusual combination of characters of the holomorph permits to consider that the present specimen belongs to a new species. We propound a holomorphic name as Phyllactinia chubutiana to this fungus and give a replacement name for the anamorph previously named Oidium insolitum as Ovulariopsis insolita. 	1	削除: on <i>L. chilense</i>
 前除: belonging to Oidium subgen. Pseudoidium on L. chilense and described it as Oidium insolitum. U. Braun, M. Kiehr & R. Delhey. 前除: We found a powdery mildew on L. chilense in Patagonia with anamorphic and teleomorphic states. This fungus has an anamorph closely similar to O. insolitum and its teleomorph belongs to the genus Phyllactinia. This unusual combination of characters of the holomorph permits to consider that the present specimen belongs to a new species. We propound a holomorphic name as Phyllactinia chubutiana to this fungus and give a replacement name for the anamorph previously named Oidium insolitum as Ovulariopsis insolita. 	١	削除: species
subgen. <i>Pseudoidium</i> on <i>L.</i> <i>chilense</i> and described it as <i>Oidium insolitum</i> . U. Braun, M. Kiehr & R. Delhey. Mik: We found a powdery mildew on <i>L. chilense</i> in Patagonia with anamorphic and teleomorphic states. This fungus has an anamorph closely similar to <i>O. insolitum</i> and its teleomorph belongs to the genus <i>Phyllactinia</i> . This unusual combination of characters of the holomorph permits to consider that the present specimen belongs to a new species. We propound a holomorphic name as <i>Phyllactinia</i> <i>chubutiana</i> to this fungus and give a replacement name for the anamorph previously named <i>Oidium insolitum</i> as <i>Ovulariopsis</i> <i>insolita</i> .	Ì	削除: species interpreted as
mildew on <i>L. chilense</i> in Patagonia with anamorphic and teleomorphic states. This fungus has an anamorph closely similar to <i>O. insolitum</i> and its teleomorph belongs to the genus <i>Phyllactinia</i> . This unusual combination of characters of the holomorph permits to consider that the present specimen belongs to a new species. We propound a holomorphic name as <i>Phyllactinia</i> <i>chubutiana</i> to this fungus and give a replacement name for the anamorph previously named <i>Oidium insolitum</i> as <i>Ovulariopsis</i> <i>insolita</i> .		subgen. <i>Pseudoidium</i> on <i>L.</i> <i>chilense</i> and described it as <i>Oidium insolitum</i> . U. Braun, M.
│ 削除: C		mildew on <i>L. chilense</i> in Patagonia with anamorphic and teleomorphic states. This fungus has an anamorph closely similar to <i>O. insolitum</i> and its teleomorph belongs to the genus <i>Phyllactinia</i> . This unusual combination of characters of the holomorph permits to consider that the present specimen belongs to a new species. We propound a holomorphic name as <i>Phyllactinia</i> <i>chubutiana</i> to this fungus and give a replacement name for the anamorph previously named <i>Oidium insolitum</i> as <i>Ovulariopsis</i> <i>insolita</i> .

The morphological characteristics were examined from fresh and dried materials. The Lactofuchsin boiling method (Shin 2000) was used to restore shriveled structures in dried samples, For observation of haustoria, mildewed leaves with mycelium, conidiophores and ascomata were soaked in a few drops of lacto phenol cotton blue. Glass slides with <u>fixed</u> material were maintained in a Petri dish for six weeks. Transverse sections of leaves were made with a razor blade and selected samples were transferred to glass slides and soaked in fresh lacto phenol cotton blue during three to four days allowing the dye to penetrate the tissues.

Observations and drawings were made under 400x and 1000x magnification of light microscope provided with a micrometer and drawing camera.

Molecular phylogenetic study

Isolation of whole-cell DNA was performed using the chelex method (Walsh et al. 1991) as described in Hirata and Takamatsu (1996). The 5' end of the 28S ribosomal DNA (rDNA) including the domains D1 and D2 and internal transcribed spacer (ITS) region including the 5.8S rDNA were amplified by polymerase chain reaction (PCR) and then sequenced using direct sequencing as described in Matsuda and Takamatsu (2003).

For molecular phylogenetic analysis, DNA sequences were initially aligned using the Clustal X package (Thompson et al. 1997). The alignment was then improved visually with a word processing program with color-coded nucleotides. Phylogenetic trees were obtained from the data by the maximum-parsimony (MP) method using the heuristic search option of PAUP* 4.0b8 (Swofford 2001). This search was repeated 100 times with different random starting points, using the stepwise addition **削除:** of **削除:** materials

削除: the

option to increase the likelihood of finding the most parsimonious tree. Transversions and transitions were treated as equal weight. All sites were treated as unordered, with gaps treated as missing data. The branch-swapping algorithm was TBR, the MULPARS option was in effect, and zero-length branches were collapsed. The strength of the internal branches from the resulting trees was tested by bootstrap analysis (Felsenstein 1985) using 1000 replications.

Results and Discussion

Taxonomy of the fungus

	们除: enko
Phyllactinia chubutiana Havryl, S. Takam. & U. Braun, sp. nov.	書式変更
	(削除: enko
Anamorph: Ovulariopsis insolita (U. Braun, Kiehr & Delhey) Havryl, S. Takam. &	
·	削除: nom
U. Braun, <u>comb</u> , nov.	
	削除: auct. nom.
Bas.: Oidium insolitum U, Braun, Kiehr & Delhey, Sydowia 53(1): 35 (2000).	
Figs. 1-3	

<u>Chasmothecia (a</u>scomata) gregaria, 120–250 μm diam. Cellulae peridii 11–29 μm diam. Appendices 8–12, diametri ascomatis (0.5–)1–2plo longiores, aciculares, hyalinae, basi inflatae. Cellulae penicillatae 16 x 32 μm, ramis ultimis brevis. Asci 15–22, pedicellati, 66–80(–162) x 28–36 μm, 2-spori. Ascosporae ovoideae vel ellipsoideae, 26–36 x 15–21 μm.

Holotypus: BCRU 4634 ARGENTINA. On Lycium chilense, Provincia del Chubut:

Dep. Languiñeo. Piedra Parada. Leg. M. Havrylenko, 21-04-2005.

Etymology: chubutiana from Chubut Province from Argentina.

削除: Mycelium amphigenum, effusum, persistens ad folia viva *Lycium chilense*. Conidia solitaria, cylindracea, nodulosa, hyalina, 27-52 x 12-22 µm.

削除: A

Anamorph: Ectophytic and endophytic mycelium on leaves, amphigenous, white, dense, effuse, persistent, covering the leaf surface. Vegetative hyphae, hyaline septate, flexuous, branched, smooth, 2.5-8 µm wide some hyphae with dilatated cells constricted at the septa. Appressoria well-developed nipple-shaped, rod-shaped to bifurcate or irregularly branched, solitary or opposite in pairs. Mycelium entering the leaf tissue through stomatal openings, mainly reaching the mesophyll palisade cells, Jess frequently the mesophyll spongy cells. Haustoria in epidermal cell not observed. Infecting hyphae producing delicate haustorial filaments which penetrate mesophyll cells and form a globose-convoluted structure, 4-6 µm diameter. At the point of the cell wall penetration, the haustorium is constricted and a collar can be observed. Conidiophores emerge from superficial mycelium near or away from stomata, solitary, erect, cylindrical, single on hyphal cell, arising from the upper part of mother cells, position central to excentric. Foot cell cylindrical, 16-49 x 5-15 µm, followed by (0-)1-3 equal or shorter cells. Some of the conidiophores do not have foot cells and conidia arise directly from the supporting hyphae. Basal septum always away from the branching point of the mycelium. Conidia solitary, not papillate at the apex. There are two morphological types of conidia. One type, assumed to represent young conidia, is characterized by having ellipsoid to lanceolate conidia. The another type of conidia, considered to be mature, is cylindrical, 27-52 x 12-22 µm, with conspicuous subapical and subterminal protuberances, 4 to 8 in number. Some mature conidia slightly constricted centrally, but most of them are quadrate to rectangular in outline. Two types of subterminal conidial germ tubes were observed: large tubes with slightly enlarged, simple end and short tubes terminating in a wide multilobed apressorium

削除:
削除: S
削除: have
削除:
削除: penetrates
削除: to inner
削除: ves
削除: s
削除: mainly
削除: and with
削除: cy
削除: No
削除: with haustoria was
削除: The i
削除: e
削除: to
削除: inside of the cell develops
削除: was
削除: Conidiophores
削除: Conidiophores emerge from superficial mycelium near or away from stomata.
削除: um
削除: Always the b
削除: is
削除: area
削除: tic

	削除: ,
1	削除:
	削除: In both cases the emergence is subapical.

Teleomorph: ascomata mostly gregarious, 120-250 μ m in diam., blackish brown,

globose depressed. Peridial cells polygonal to subrounded 11-29 µm wide.

Appendages 8 to 10 in number, arising from the equatorial zone of the ascoma, (0.5)

1-2 times as long as the ascomatal diameter, hyaline, simple, acicular, with a bulbous base, 22-40 μm diam, apex mostly pointed, but occasionally with somewhat curved tip. Penicillate cells: crowded on the upper part of ascoma, stems 16 x 32 μm, divided at the apex in several very short branches, filaments 1-2 times longer than the stem, Asci: 15 to 22 per ascoma, stalked, thick-walled, 66-80(-162) x 28-36 μm. Ascospores: two per, ascus, ovoid to ellipsoid, with dense cytoplasm containing guttulae, pale gray, 26-36 x 15-21 μm.

Host: *Lycium chilense* Miers ex Bertero (Solanaceae). Native bush that grows in arid areas of Argentina (Rosow 1999).

Material studied: ARGENTINA. Provincia del Chubut: Dep. Languiñeo. Provincial route12, near rural school N° 86, Piedra Parada, at 1.5 km from Chubut River. Leg. M. Havrylenko, 21 <u>Apr.</u> 2005, on *Lycium chilense,* BCRU 4634-4636,

Notes: The protuberated conidia and the structure of conidiophores of *Ph. chubutiana* are very <u>unusual</u> and_characteristic compared with most other *Phyllactinia* species with clavate conidia. Havrylenko (1995) reported a new *Phyllactinia* species, *Ph. adesmiae* Havryl., with an unusual shape of conidia. However, *Ph. chubutiana* is distinguishable from *Ph. adesmiae* by its conidia with a cingulum-like basal ring. Braun et al. (2002) described the shape of *Oidium insolitum* conidia as dumbbell-like and compared the unique conidial features of this species with those of *Leveillula lanuginosa* (Fuckel) Golovin and *L. saxaouli* (Sorokin) Golovin. Based on relatively short, narrow conidiophores, conidia formed singly and irregularly shaped appressoria, they placed this fungus on *Lycium chilense* into the genus

削除: wide at the ball
削除: Most of
削除: ic
削除: es
削除: are acicular
削除: show a
削除: apical point
削除: F
削除: s
削除: in number
削除:
削除: 2 ascospores in an
削除: tic

/	削除: -0
{	削除: 4-
1	削除: , BCRU 4635, BCRU 4636

<u>Oidium Link since conidiophores in Phyllactinia are usually long and narrow. Internal</u> mycelium was not observed. A detailed examination of the mycelium in the new collection from 2005 showed, however, that external as well as internal mycelium is developed. Internal hyphae in combination with a teleomorph belonging in Phyllactinia suggest that Oidium insolitum has to be reallocated to Ovulariopsis Pat. & Hariot, although the short conidiophores and the conidial shape are very unusual for the latter genus.

The present observation indicates that Ph. chubutiana has two types of conidia (conidial dimorphy). Although it was not clear whether the two types of conidia correspond to primary and secondary conidia, this result suggests that there are Phyllactinia species having dimorphic conidia in their anamorph. Liberato et al. (2004) also reported similar result. They emended the definition of Streptopodium R.Y. Zheng & G.Q. Chen that has been regarded as the anamorph of *Pleochaeta* Sacc. & Speg., and accommodated the species having semiendophytic parasitism and dimorphic conidia into Spreptopodium. However, formation of dimorphic conidia may be a general and common phenomenon in the Erysiphales. In a wide range of powdery mildew fungi, the first conidia (primary conidia) are often distinct in having a rounded apex and being more ovoid, whereas the following conidia (secondary conidia) are apically truncate or subtruncate, being more cylindrica-doliiform. For instance, Limkaisang et al. (2005) recently reported conidial dimorphy in Oidium heveae Steinm. Conidial dimorphy is possibly overestimated to delimit Streptopodium. There are many transitional cases between Ovulariopsis and Streptopodium, and the limits between the two genera are vague. More comprehensive analyses are required to find morphological characters to distinguish between Ovulariopsis and

Spreptopodium. Thus, we tentatively prefer to accommodate the anamorph of *Ph. chubutiana* in *Ovulariopsis*.

<u>The chasmothecia are barely distinct from those of *Phyllactinia guttata* (Wallr. : Fr.) <u>Lév., which is, however, not unusual in *Phyllactinia*. But the new species is easily <u>distinguishable from all other species of this genus by its unusually shaped conidia.</u></u></u>

Molecular phylogenetic analysis

We extracted whole-cell DNA from ascomata of *Phyllactinia chubutiana* isolate BCRU 4634 and determined a total of 1387 nucleotides consisting of the 3' end of the 18S rDNA, 5' end of the 28S rDNA including the domains D1 and D2, 5.8S rDNA, and ITS regions. The sequence was deposited in DDBJ under the accession number of AB243690. Of these, 717 nucleotides of the 28S rDNA were used for the following molecular phylogenetic analysis. Nucleotide sequences of the domains D1 and D2 of 28S rDNA from 40 taxa covering all five tribes of the Erysiphaceae and *Oidium* subgenus *Microidium* (To-anun et al. 2004) were retrieved from DNA database and used for the phylogenetic analyses. The alignment data matrix consists of 42 taxa and 825 characters, in which 256 sites were variable and 174 sites were phylogenetically informative for parsimony analysis. *Byssoascus striatisporus* (G.L. Barron & C. Booth) Arx (U17912) was used as an outgroup taxon based on Mori et al. (2000a, b). The alignment was deposited in TreeBASE (http://www.treebase.org/) under the study number of §1483 and matrix number of M2667.

Twelve equally most parsimonious trees with 828 steps were generated by the MP analysis which differed only minor <u>in</u> branching orders of terminal taxa. A tree having the highest likelihood scores among the 12 trees is shown in Fig. 4. The five tribes,

削除: It is proposed to consider *Phyllactinia chubutiana* as a new species for Erysiphales and a replacement name to the anamorph as *Ovulariopsis insolita* nom. nov.

削除: carps

viz. the Erysipheae, Phyllactinieae, Cystotheceae and Blumerieae, recognized in the Erysiphaceae (Cook et al. 1997; Braun 1999; Braun and Takamatsu 2000; Mori et al. 2000a) are again supported as respective monophyletic groups. *Oidium* subgenus *Microidium*, proposed by To-anun et al. (2004) as a new subgenus of the anamorphic powdery mildew genus *Oidium*, forms an independent clade, clearly separated from the other five tribes. Recently proposed genera, *Parauncinula* and *Caespitotheca* (Takamatsu et al. 2005a, b), are also supported to be placed in the basal position of the *Erysiphaceae*. *Phyllactinia chubutiana* groups with *Phyllactinia* and *Leveillula* with 99% bootstrap support in the clade of tribe Phyllactinieae. Sequence similarity of *Ph. chubutiana* is 95.9% with *Ph. moricola* (Henn.) Homma, 95.1% with *Ph. kakicola* Sawada, and 96.7% with *Leveillula taurica* (Lév.) G. Arnaud.

We compared the 28S rDNA and ITS sequences of *Ph. chubutiana* with ca 100 unpublished sequences of *Phyllactinia* and *Leveillula* G. Arnaud. The result indicates that *Ph. chubutiana* has a unique DNA sequence in both 28S rDNA and ITS regions, and that the fungus forms an independent lineage in the phylogenetic trees of *Phyllactinia* and *Leveillula* (unpublished data). The detailed phylogenetic analyses will be published elsewhere. These results support the morphological observation that the fungus is a distinct new species.

As mentioned above, the shape of conidia and the structure of conidiophores are very characteristic and different from most other *Phyllactinia* species. We thus conducted an independent sequence of the ITS region by the DNA extracted from mycelium, which was compared with the sequence from <u>ascomata</u>. The two sequences obtained from mycelium and ascomata are completely identical to one another, which confirms that the unique anamorph belongs to *Ph. chubutiana*.

削除: ascocarps 削除: carps Acknowledgements This study was founded in part by the Project 04/B118 of Secretaria de Investigaciones del C.R.U.B. Universidad Nacional del Comahue to MH, and by Grant-in-Aid for Scientific Research (Nos. 14255004 and 15405021) from the Japan Society for the Promotion of Science (JSPS) to ST.

References

- Braun U (1999) Some critical notes on the classification and generic concept of the Erysiphaceae. Schlechtendalia 3:49-55
- Braun U, Kiehr M, Delhey R (2000) Some new records of powdery mildew fungi from Argentina. Sydowia 53(1):34–43
- Braun U, Cook RTA, Inman AJ, Shin HD (2002). The taxonomy of the powdery mildew fungi. In: Bélanger R., Bushnell WR, Dik AJ, Carver TLW (eds) The powdery mildews. A comprehensive treatise. American Phytopathological Society Press, St. Paul, MN, pp 13-55
- Braun U, Takamatsu S (2000) Phylogeny of Erysiphe, Microsphaera, Uncinula (Erysipheae) and Cystotheca, Podosphaera, Sphaerotheca (Cystotheceae) inferred from rDNA ITS sequences – some taxonomic consequences. Schlechtendalia 4:1-33
- Conti HA (1998) Características climáticas de la Patagonia. In: Correa MN (ed) Flora Patagónica, Tomo VIII. Parte 1. Colección Científica del INTA, Buenos Aires, pp 31-47
- Cook RTA, Inman AJ, Billings C (1997) Identification and classification of powdery mildew anamorphs using light and scanning electron microscopy and host range data. Mycol Res 101:975-1002

- Felsenstein J (1985) Coinfidence limits on phylogenies; an approach using the bootstrap. Evolution 39:783-791
- Havrylenko M (1995) New records of Erysiphaceae from North-Patagonia (Argentina). Nova Hedwigia 61:447-455.
- Hirata T, Takamatsu S (1996) Nucleotide sequence diversity of rDNA internal transcribed spacer extracted from conidia and cleistothecia of several powdery mildew fungi. Mycoscience 37:265-270
- Liberato JR, Barreto RW, Louro RP (2004) *Streptopodium caricae* sp. nov., with a discussion on powdery mildew of papaya and an emended description of the genus *Streptopodium* and of *Oidium caricae*. Mycol Res 108:1185-1194
- Limkaisang S, Kom-un S, Furtado EL, Liew KW, Salleh B, Sato Y, Takamatsu S (2005) Molecular phylogenetic and morphological analyses of *Oidium heveae*, a powdery mildew of rubber tree. Mycoscience 46:220-226
- Matsuda S, Takamatsu S (2003) Evolution of host-parasite relationship of *Golovinomyces* (Ascomycete: Erysiphales) inferred from nuclear rDNA sequences. Mol Phylogenet Evol 27:314–327
- Mori Y, Sato Y, Takamatsu S (2000a) Evolutionary analysis of the powdery mildew fungi using nucleotide sequences of the nuclear ribosomal DNA. Mycologia 92(1):74-93
- Mori Y, Sato Y, Takamatsu S (2000b) Molecular phylogeny and radiation time of Erysiphales inferred from the nuclear ribosomal DNA sequences. Mycoscience 41:437-447
- Roig FA (1998) La vegetación de la Patagonia. In: Correa MN (ed) Flora Patagónica, Tomo VIII. Parte 1. Colección Científica del INTA, Buenos Aires, pp 48-166

- Rosow R (1999) Solanaceae. In: Correa MN (ed) Flora Patagónica, Tomo VIII. Colección Científica del INTA, Buenos Aires, pp 223-304
- Shin HD (2000) The Erysiphaceae of Korea. National Institute of Agricultural Science & Technology, Suwon, Korea
- Spegazzini C (1898) Fungi argentini novi vel critici. An Mus Nac de Buenos Aires 6:81-367
- Swofford DL (2001) PAUP: phylogenetic analysis using parsimony (and other methods) 4.0b8 Sinauer, Sunderland, MA
- Takamatsu S, Braun U, Limkaisang S (2005a) Phylogenetic relationships and generic affinity of *Uncinula septata* inferred from nuclear rDNA sequences. Mycoscience 46:9–16.
- Takamatsu S, Niinomi S, Cabrera De Álvarez MG, Álvarez RE, Havrylenko M, Braun U (2005b) Caespitotheca gen. nov., an ancestral genus in the Erysiphales. Mycol Res 109:903-911
- Thompson JD, Gibson TJ, Plewniak F, Jeanmougin F, Higgins DG (1997) The ClustalX windows interface: flexible strategies for multiple sequence alignment aided by quality analysis tools. Nucleic Acids Res 24:4876-4882.
- To-anun C, Kom-un S, Limkaisang S, Fangfuk W, Sato Y, Takamatsu S (2004) A new subgenus, *Microidium*, of *Oidium* (Erysiphaceae) on *Phyllanthus* spp. Mycoscience 46:1–8
- Walsh PS, Metzger DA, Higuchi R (1991) Chelex 100 as a medium for simple extraction of DNA for PCR-based typing from forensic material. BioTechniques 10:506-513

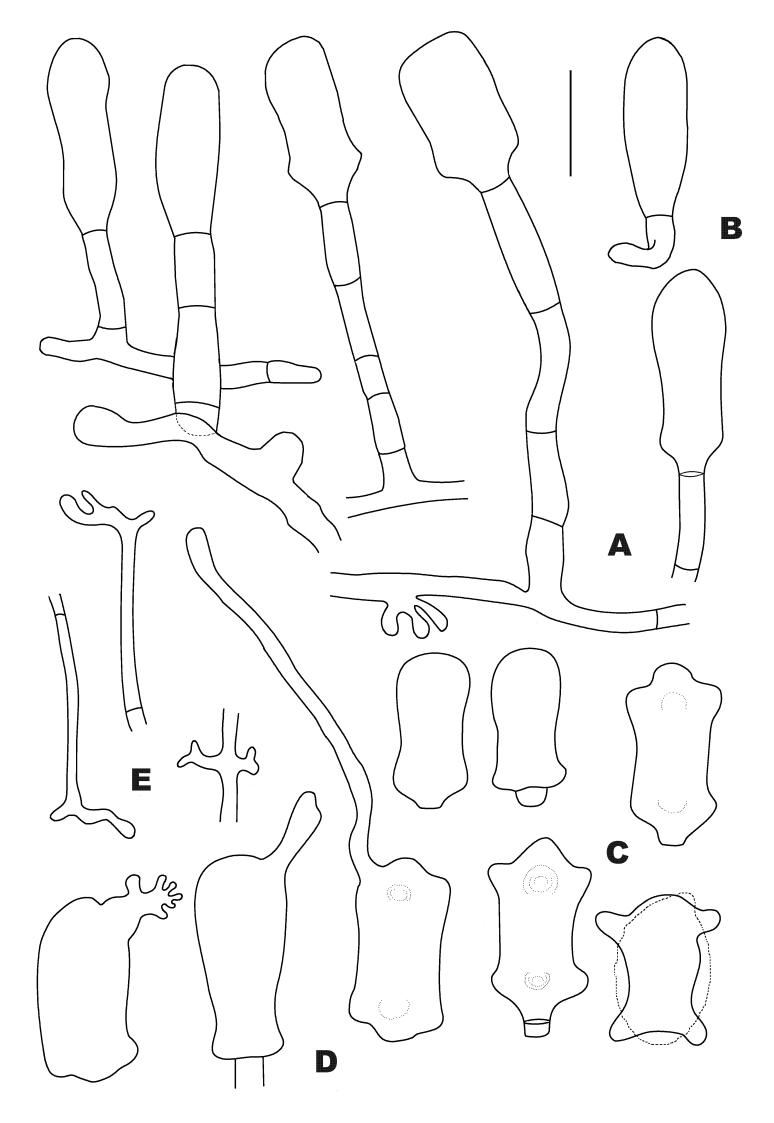
FIGURE LEGENDS

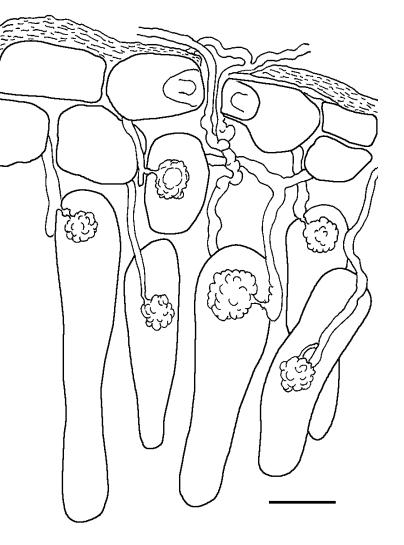
Fig. 1. Anamorph of *Phyllactinia chubutiana*. A Conidiophores. B Young conidia with upper cell attached. C Mature conidia. D Germinated conidia. E Ectophytic hyphae with appressoria. *Bars* 20µm.

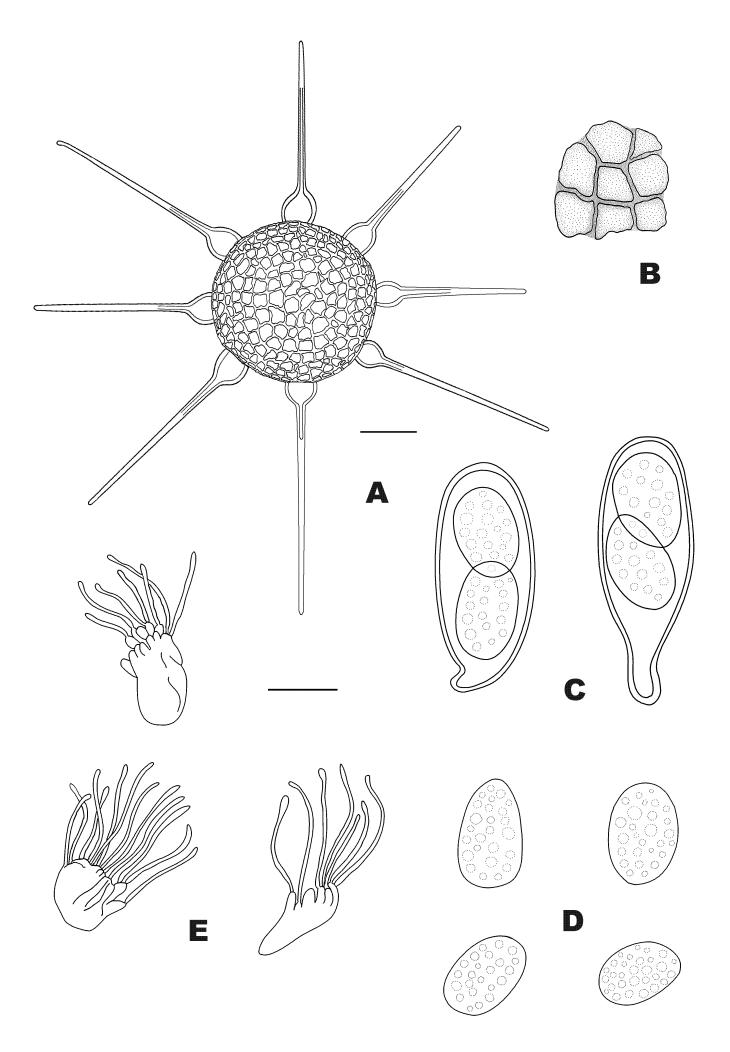
Fig. 2. Haustria of *Phyllactinia chubutiana*. Infected host plant leaf cross section showing infecting hyphae passing stomatal opening and haustoria in mesophyll cells. *Bar* 20 μm

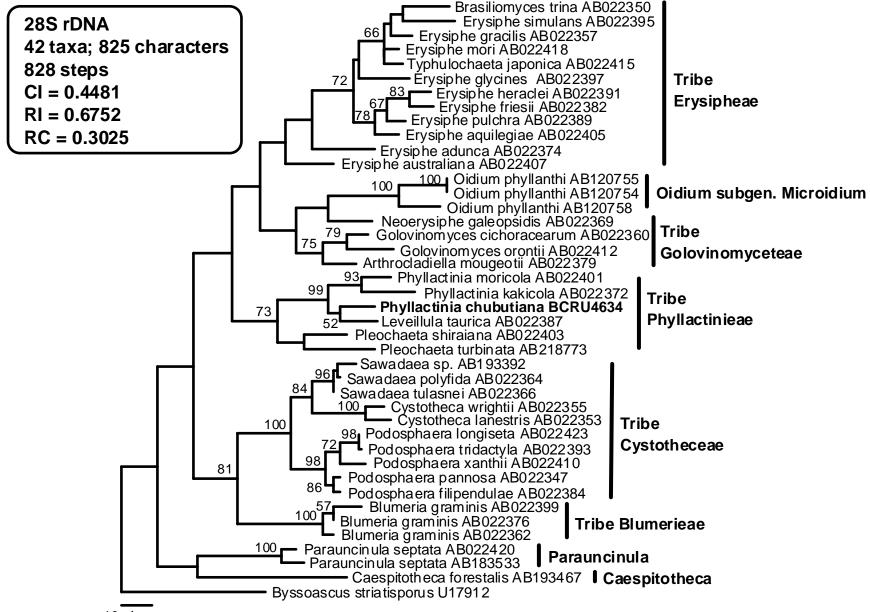
Fig. 3. Teleomorph of *Phyllactinia chubutiana*. **A** Ascoma. **B** Peridial cells. **C** Asci. **D** Ascospores. **E** Penicillate cells. *Bars* **A** 50 μm; **B-E** 20 μm

Fig. 4. Phylogenetic analysis based on the 28S rDNA sequences for *Phyllactinia chubutiana* and 40 taxa of the Erysiphales covering all known tribes, and an outgroup taxon. The tree is a single most parsimonious tree with 828 steps, which was found using a heuristic search employing 100 times random stepwise addition option of PAUP* treated gaps as missing data. Horizontal branch lengths are proportional to the number of nucleotide substitutions that were inferred to have occurred along a particular branch of the tree. The bootstrap values of 1000 replications are shown on the respective branch. The respective groups of the Erysiphales were shown in the right of the tree.









10 changes